UNIVERSITE DE LAUSANNE - FACULTÉ DE BIOLOGIE ET DE MEDECINE

Département de médecine Service de gastro-entérologie et d'hépatologie

Prevalence of Inflammatory Bowel Disease

in the Canton of Vaud (Switzerland):

A Population-based Cohort Study

THESE

Préparée sous la direction du Professeur Pierre Michetti et présentée à la Faculté de Biologie et de Médecine de l'Université de Lausanne pour l'obtention du grade de

DOCTEUR EN MEDECINE

par

1420 1420 111

Pascal JUILLERAT

RHTE3465

Médecin diplômé de la Confédération Suisse Originaire de Rebévelier (BE)

> Lausanne 2008

Résumé de Synthèse

Prévalence des maladies inflammatoires de l'intestin: Une étude de cohorte sur la population du canton de Vaud (Suisse).

1. Introduction

Etant donné l'évolution constante des donnés épidémiologiques sur les maladies inflammatoires chroniques de l'intestin (MICI), nous avons recherché à caractériser la prévalence de la maladie de Crohn (MC) et de la colite ulcéreuse (CU) dans une population définie de la Suisse.

2. Méthodes

Nous avons identifiés, dans une population délimitée au Canton de Vaud, les patients adultes atteints de maladies inflammatoires de l'intestin en regroupant les données histologiques et médicales disponibles à l'hôpital et au cabinet du gastroentérologue.

Pour nos analyses, nous avons utilisé la méthode de la régression de Poisson afin d'identifier les facteurs démographiques significativement liés avec la prévalence. Ensuite, nos résultats ont été comparés aux valeurs de prévalence des MICI issues d'autres études de population (revue systématique de la littérature) afin de dégager les tendances de leur évolution au cours du temps.

3. Résultats

La prévalence des MICI pondérée selon l'âge et le sexe était de 205.7 cas (100.7 MC et 105.0 CU) pour 10^5 habitants. Parmi les 1016 patients identifiés (519 MC et 497 CU), les femmes étaient plus représentées que les hommes dans la MC (P<0.0001), alors que la proportion d'hommes dépassait celle des femmes chez les patients âgés atteints de CU (p=0.008). Par conséquent, le fait d'être un homme était statistiquement associé à la CU (Risque relatif (RR) 1.25, p=0.013), et celui d'être une femme était associé à la MC (RR 1.27 ; p=0.007). L'étude a également montré qu'habiter en zone urbaine était significativement associé avec les deux types de MICI (RR (MC) 1.49; p<0.001, (CU) 1.63; p<0.001). Enfin, il a été mis en évidence dans les pays industrialisés, entre 1960 et 2005, une augmentation annuelle des taux de prévalences de 2.4% (95% IC, 2.1%-2.8% ; p<0.001) pour la MC et de 3.6% (95% IC, 3.1%-4.1% ; p<0.001) pour la CU.

4. Conclusion

L'extrapolation de nos données au niveau Suisse fournit une estimation de 12 000 cas de MICI pour le pays soit 1 cas pour 500 habitants.

Notre étude contribue également à démontrer une augmentation de la prévalence des MICI en Europe.

Mots clés :

Maladie de Crohn, colite ulcéreuse, maladies inflammatoires chroniques de l'intestin, épidémiologie, revue de littérature.

Journal of Crohn's and Colitis (2007) xx, xxx-xxx



available at www.sciencedirect.com





Prevalence of Inflammatory Bowel Disease in the Canton of Vaud (Switzerland): A population-based cohort study $\stackrel{\mbox{\tiny ∞}}{}$

Pascal Juillerat^{a,*}, Valérie Pittet^b, Jean-Luc Bulliard^b, Idris Guessous^b, Anca Teodora Antonino^a, Christian Mottet^a, Christian Felley^a, John-Paul Vader^b, Pierre Michetti^a

^a Division of Gastroenterology and Hepatology, Centre Hospitalier Universitaire Vaudois, Rue du Bugnon 46,
 CH-1011 Lausanne, Switzerland
 ^b Institute of Social and Preventive Medicine, University of Lausanne, Rue du Bugnon 17, CH-1005 Lausanne, Switzerland

Received 28 August 2007; accepted 17 October 2007

KEYWORDS

Abstract

Crohn's disease; Ulcerative colitis; Inflammatory bowel diseases; Epidemiology; Population-based; Literature review

Background and aims: Because of the changing epidemiology of Inflammatory Bowel Diseases (IBD), we set out to characterize the population-based prevalence of Crohn's Disease (CD) and Ulcerative Colitis (UC) in a defined population of Switzerland. *Methods*: Adult IBD patients were identified by a cross-matched review of histological, hospital and gastroenterologist files throughout a geographical defined population (Canton of Vaud). Demographic factors statistically significantly associated with prevalence were evaluated using a stepwise Poisson regression analysis. Results were compared to IBD prevalence rates in other population-based studies and time trends were performed, based on a systematic literature review. *Results*: Age and sex-adjusted prevalence rates were 205.7 IBD (100.7 CD and 105.0 UC) cases per 10^5 inhabitants. Among 1016 IBD patients (519 CD and 497 UC), females outnumbered males in CD (p<0.001), but males were more represented in elderly UC patients (p=0.008). Thus, being a male was statistically associated with UC (Relative Risk (RR) 1.25; p=0.013), whereas being a female was associated with CD (RR 1.27; p=0.007). Living in an urban zone was associated with both CD and UC (RR 1.49; p<0.001, 1.63; p<0.001, respectively). From 1960 to 2005, increases in UC and CD prevalences of 2.4% (95%CI, 2.1%-2.8%; p<0.001) and 3.6% (95%CI, 3.1%-4.1%;

[†] Parts of this work were presented at the meeting of the Swiss Gastroenterology and Hepatology Society (SSGH) in 2005 and at the Journées Francophones de Pathologie digestive in 2006 and 2007.

p < 0.001) per annum were found in industrialised countries.

* Corresponding author: c/o Professor Pierre Michetti, Division of Gastroenterology and Hepatology, Centre Hospitalier Universitaire Vaudois, Rue du Bugnon 46, CH-1001 Lausanne, Switzerland. Tel.: +41 21 314 0690; fax: +41 21 314 0707.

E-mail addresses: pascal.juillerat@chuv.ch (P. Juillerat), valerie.pittet@chuv.ch (V. Pittet), jean-luc.bulliard@chuv.ch (J.-L. Bulliard), idris.guessous@chuv.ch (I. Guessous), anca-teodora.antonino@chuv.ch (A.T. Antonino), Christian.mottet@chuv.ch (C. Mottet), Christian.felley@chuv.ch (C. Felley), John-paul.vader@chuv.ch (J.-P. Vader), Pierre.michetti@chuv.ch (P. Michetti).

1873-9946/\$ - see front matter © 2007 European Crohn's and Colitis Organisation. Published by Elsevier B.V. All rights reserved. doi:10.1016/j.crohns.2007.10.006

Conclusions: Extrapolating our data to all of Switzerland yields an estimate of 12,000 IBD cases for the country, or 1 in 500 inhabitants. Our study gives support to an increase in IBD prevalence in Europe.

© 2007 European Crohn's and Colitis Organisation. Published by Elsevier B.V. All rights reserved.

1. Introduction

Crohn's Disease (CD) and Ulcerative Colitis (UC), the two major subtypes of Inflammatory Bowel Diseases (IBD), are characterized by chronic inflammation of the bowel, immunologically mediated and probably resulting of a loss of tolerance to the endogenous enteric flora, inducing an inappropriate activation of the mucosal immune system.^{1,2} Although the cause remains unclear, extrinsic environmental factors play probably an important role in their pathogenesis. They include smoking,³ NSAIDS⁴ and oral contraceptives consumption⁵ and are associated with a high socio-economical status.^{6,7} Appendectomy (protective for UC but not for CD)⁸ or the occurrence of a viral gastrointestinal infection seems to also play a role in the development of these diseases. It has been long known that individuals are genetically predisposed to develop such diseases (family clustering, twins studies, ethnic groups with high preva-lence).⁹⁻¹¹ Genes associated with a disease predisposition have been reported for CD.12,13

The highest IBD prevalence has always been reported in North America and Europe and few other countries such as Israel, Australia and South Africa. The prevalence tends to stabilise in North America, as suggested by the data from the Mayo Clinic in Rochester, Minnesota (USA).14-17 Regarding incidence, a rise has been observed since the second half of the 20th century for both diseases, but the incidence appears now to decrease for UC while it is still slightly increasing for CD, as mainly reported in Europe.¹⁸⁻²⁰ Currently, although data are sparse, the IBD incidence seems to increase in Asia^{21,22} and Central and South America²³⁻²⁵ with a possible association to their industrialisation and changes in lifestyle.²⁶ In many populations studied, an urban-rural gradient^{7,15,27,28} has been observed as well as, in Europe and USA, a North-South gradient.^{29,30} However, epidemiological data collected during the nineties were influenced by many factors: among them the varying organisations of the health care system, the facilities available (endoscopy, radiology) which differ widely from one country to another, as well as the health awareness of the population.³¹

No study has previously evaluated the IBD prevalence in Switzerland. The sole epidemiological data available in Switzerland stemmed from a prospective study of 110 cases of CD, identified in the Basle area over a 10-year period from 1960–1969, and based only on incident cases.³² At this time, no endoscopic and histological-based confirmation of the diagnosis was available. The incidence rate increased over time from 1.6 to 2.6 per 100,000 inhabitants. A prospective 9-year follow-up of these patients showed frequent relapses with or without intestinal resection and an increased risk of cancer.³³

Switzerland has the advantages of its small geographic size and central location in Europe (less influence of the European North–South and East– West gradients²⁹). It is the fifth country in Europe regarding income per capita.³⁴

The insurance system offers all inhabitants equal access (obligatory basic insurance) to health care with a high medical density (4.6 medical doctor per 1000 inhabitants; 4th country in the world).³⁵ As health care reimbursement requires that patients seek care in their canton of residence, identification of all patients belonging to our population is largely ensured.

The aim of this study was to estimate for the first time a population-based prevalence for IBD in Switzerland and to identify factors associated with this disease. This paper presents the results of our retrospective and prospective identification of UC and CD cases in the Canton of Vaud (9% of the Swiss population), obtained by cross matching different sources (paper and computerized) of medical information. The above-described characteristics of Switzerland and its health care system make our observations well suited to represent the current situation in Western Europe.

2. Methods

2.1. Setting

Based on the 2000 Swiss census, the Canton of Vaud has a population whose age and sex distribution reflects that of Switzerland.³⁶ This population has remained stable, as global migration movement was less than 1% of the whole Canton population in 2004.³⁷ Seventy-five percent of the people reside in urban zones, which are made of 5 agglomerations around main cities of the Canton. Agglomerations are defined by the number of inhabitants, active population, economical structure and communication accesses.³⁸

2.2. Case ascertainment

The diagnosis of IBD was based on the criteria established by Lennard-Jones.^{39,40} Cases (\geq 20 years old) were identified during a 18-month survey (1st July 2003-31st December 2004), based on lists pre-established by all gastroenterologists of the Canton of Vaud that included all patients seen during the preceding 12 months. Their lists were matched against lists of biopsy specimens provided by all pathology centers and further cross-matched with the results of a search by an investigator (PJ) in the gastroenterologist's computerized correspondence, using the keywords "Crohn", "colitis" and usual abbreviations to name these diseases. All gastroenterologists' offices used Microsoft® office Word software for at least 5 years, a system that permits keyword search in all free text documents. When the diagnosis remained unclear or in case of mismatch, clinical, radiological, endoscopic and histological findings were reviewed in the medical charts, during visits at the gastroenterologists' offices. Difficult cases were further discussed with the gastroenterologist in

Please cite this article as: Juillerat P, et al, Prevalence of Inflammatory Bowel Disease in the Canton of Vaud (Switzerland): A populationbased cohort study, J Crohn's Colitis (2007), doi:10.1016/j.crohns.2007.10.006

Age (yr)		Prevalence		N	Prevalence		N	Prevalence	
Age (yr)	(IBD)	rate ^a		(UC)	rate ^a		(CD)	rate ^a	
Males									
20–29	71	179.2		28	70.7		43	108.5	
3039	114	231.6		56	113.8		58	117.8	
4049	119	240.2		76	153.4		43	86.8	
50–59	76	189.0		39	97.0		37	92.0	
60–69	57	198.9		36	125.6		21	73.3	
70–79	33	179.1		20	108.6		13	70.6	
>= 80	14	146.6		10	104.7		4	41.9	
Total	484	205.8		265	112.7		219	93.1	
Adjusted ^b	5771	205.8	[200.5-211.2]	3149	113.0	[109.1–117.0]	2622	92.8	[89.3–96.5]
Females									
2029	52	131.4		17	43.0		35	88.5	
3039	129	251.5		62	120.9		67	130.6	
40–49	130	263.2		57	115.4		73	147.8	
50–59	93	219.1		40	94.3		53	124.9	
60–69	65	202.8		27	84.3		38	118.6	
70–79	36	143.9		15	60.0		21	84.0	
>= 80	27	140.4		14	72.8		13	67.6	
Total	532	205.4		232	89.6		300	115.8	
Adjusted ^b	6206	205.3	[200.2–210.5]	2721	89.5	[86.1-92.9]	3486	115.9	[112.0–119.8]
Total									
20–29	123	155.3		45	56.8		78	98.5	
30–39	243	241.8		118	117.4		125	124.4	
40–49	249	251.7		133	134.4		116	117.3	
50–59	169	204.5		79	95.6		90	108.9	
6069	122	201.0		63	103.8		59	97.2	
7079	69	158.8		35	80.6		34	78.3	
>= 80	41	142.5		24	83.4		17	59.1	
Total	1016	205.6		497	100.6		519	105.0	
Adjusted ^b	11,977	205.7	[202.0-209.4]	5870	100.7	[98.2-103.4]	6108	105.0	[102.3-107.7]

Table 1 Age and sex-adjusted prevalence rates of UC and CD³⁶

Prevalence of Inflammatory Bowel Disease in the Canton of Vaud (Switzerland)

^a Crude rate (cases per 100,000 person years).

^b Male and female rates are age adjusted to Swiss population, 2004 [95% confidence interval (CI)].

charge of the patients or with a senior IBD specialist (PM). Patients with a final diagnosis of indeterminate colitis or suspected of having another aetiology (i.e. ischemic or pseudomembranous colitis) and cases of acute colitis (less than 6 week-long) were not included in the study. Lists of patients confirmed by the investigators were sent back to the treating gastroenterologists for final agreement. The information collected for each patient included: diagnosis, age, sex and postal address. Records were anonymized when entered in the computerized database.

2.3. Statistical analysis

To calculate prevalence, the adult population of the canton of Vaud over 20 years of age was considered at risk for IBD. The prevalence rates were calculated by age groups and gender, based on official vital statistics for the Canton of Vaud in 2004.³⁷ Rates were then age and sex adjusted to the Swiss population and confidence intervals were computed. Socio-demographic factors that could be associated with prevalence of IBD included age, sex, geographic location (urban versus rural), and density of population. The effects of these factors were assessed separately for UC and CD, using stepwise multivariable Poisson regression model. Relative Risk (RR) were calculated for factors that significantly (p<0.05) influenced the prevalence of IBD.

2.4. Literature review/international comparison

To compare our data with previous studies and to better characterize the change in prevalence in industrialised countries during the last four decades, an OVID search was performed on the databases MEDLINE (1966–2007), OLD MEDLINE (1950–1966), Cochrane Library 2007 (Cochrane DSR, ACP Journal Club, DARE, and CCTR), CINAHL with the MESH word Crohn's Disease/ep (subheadings Epidemiology) OR Colitis, Ulcerative/ep (subheadings Epidemiology) and epidemiology OR prevalence OR incidence as keywords. Further references were extracted from bibliographies of review articles in the field and from the referenced articles hereby. We selected studies performed in countries of high prevalence such as North America, Scandinavia and

ARTIOLE IN PRESS

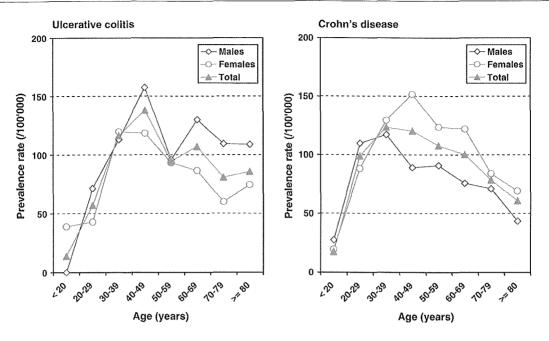


Figure 1 UC and CD prevalence by age groups and gender.

the UK, and in countries with an interesting geographical location for Switzerland (North, South and East Europe). Values of prevalence for CD and UC were extracted and classified for comparison according to the time period,

geographical location, population size and type of study. Estimated annual percent change in CD and UC prevalences were assessed, assuming a linear increase on the logarithmic scale.

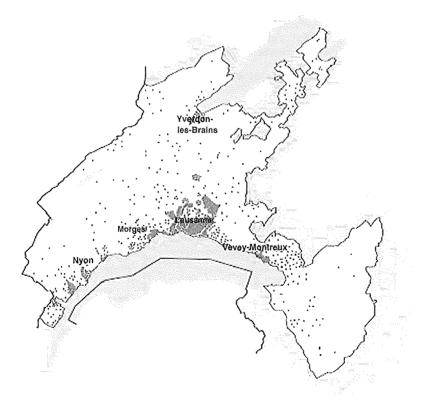


Figure 2 Geographic distribution of IBD diagnosis in the canton of Vaud, Switzerland.

Prevalence of Inflammatory Bowel Disease in the Canton of Vaud (Switzerland)

Variable	Ulcerative	Colitis		Crohn's Disease			
	RR	95% CI	p-value	RR	95% Cl	<i>p</i> -value	
Males	Reference			Reference			
Females	0.80	0.67-0.95	0.013	1.27	1.07-1.51	0.007	
20–29 yr	0.48	0.34-0.68	<0.001	0.79	0.60-1.05	0.102	
3039 yr	Reference			Reference			
40–49 yr	1.15	0.90-1.47	0.270	0.95	0.74-1.22	0.691	
50–59 yr	0.82	0.62-1.09	0.174	0.88	0.67-1.15	0.351	
60–69 yr	0.89	0.66-1.21	0.463	0.78	0.57-1.06	0.117	
70–79 yr	0.70	0.48-1.03	0.067	0.62	0.43-0.91	0.015	
>=80 yr	0.74	0.48-1.15	0.185	0.46	0.28-0.76	0.003	
Rural zone	Reference			Reference			
Urban zone	1.63	1.29-2.07	<0.001	1.49	1.19-1.87	<0.001	

Table 2 Multivariate analyses of socio-demographic factors associated with IBD

2.5. Ethical considerations

The study was approved by the ethical committee of the University of Lausanne, Switzerland.

3. Results

3.1. Prevalence rates

1.5

0.5

0

Relative risk

Among the Canton of Vaud adult population (494,202 inhabitants), we identified 1016 cases of IBD, 519 (51%) cases of Crohn's Disease (CD) and 497 (49%) cases of Ulcerative Colitis (UC). The sex repartition was 532 women (52%) and 484 men (48%).

The crude prevalence rate was 205.6 IBD cases per $10^5\,$ inhabitants, corresponding to 100.6 Crohn's Disease cases and 105.0 Ulcerative Colitis cases per 10⁵ inhabitants. Age and sexadjusted prevalence for IBD, CD and UC is given in Table 1.

3.2. Age stratification

The stratification by age groups (Fig. 1) showed that the highest prevalence rate for CD was found between the ages of 30 and 39 years old (124.4 cases per 10⁵ persons), and for UC between the ages of 40 and 49 years old (134.4 cases per 10⁵ persons), followed by a slow decline, more pronounced for CD than for UC in the later decades of life. From age 60 on, the prevalence of UC in males was higher than in females, whereas the reverse was observed for CD.

3.3. Geographical distribution

The geographical distribution of IBD cases in the Canton of Vaud is represented in Fig. 2, with the five agglomerations mentioned. Eighty-three percent of IBD patients were found in urban areas. The highest prevalence was found in the densest agglomeration of Lausanne with 242.9 cases per 10⁵ persons.



40-A9-Y15 10.59 VIS

60.69 YIS

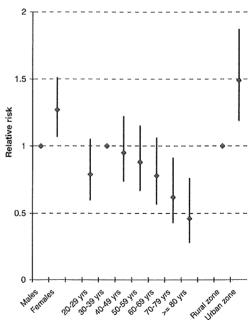
1079415 7" 80 Yr

Rutal Zont Utban 201

30.39 YE

20.29 YE

Crohn's Disease



Multivariate analyses of socio-demographic factors associated with IBD. Figure 3

 Table 3
 Prevalence rates (per 100, 000 population) for Crohn's disease (CD) and Ulcerative colitis (UC)

References	Country	Year⁵	CD	UC	Population (inhab.) ° Study ca	ategory
Juillerat et al.	Switzerland	2004	105	101	524,040 PB	
USA + Canada						
Herrington LJ et al. [53]	USA	2001	129	191	1,800,000 HMO-B	
Loftus CG et al. [17]	USA	2000	162	246	124,000 PB	
Bernstein CN et al. [50]	Canada	1994	198.5	169.7		
Loftus EV et al. [14] ⁷ [15]	USA	1990	144.1	229		
Kurata JH et al. [54]	USA	1988	25.9	/	106,000 PB	
Pinchbeck BR et al. [55]	Canada	1981	44.4	37.2	652,510 HMO-B	
Gollop, J. H. et al. [56]	USA	1979	90.5	57,2	1,295,360 PB	
Stonnington, CM. et al. [57]	USA	1979	70.5	212.6	90,600* PB	
Sedlack R.E. et al. [58]	USA	1975	105.7	117.7	n.a. PB	
Monk M et al. [59]	USA	1963	10517	42	89,000* PB n.a. HB	
United Kingdom						
Lee FI et al. [60]	England	1997	47			
Rubin G. P et al. [41]	England	1994	144.8	242 4	300,000 HB	
Probert, C. S. et al. [61]	England	1989	75.8	243.4	179,496 PB	
Kyle, J. et al. [62]	Scotland	1988		128	900,000 PB	
		1985	147	67	509,400 HB	
Fellows, IW et al. [63]	England		85		215,300 PB	
Jones HW et al. [64]	England	1984		70	270,000 HB	
Mayberry JF et al. [65]	England	1980	55.5		130,450 HB	
Devlin HB et al. [66]	England	1977	35	99	200,000 HB	
Mayberry et al. [67]	Wales	1976	40.2		2,731,204 HB	
Miller DS et al. [68]	England	1972	26.5		464,000 PB	
Kyle, J. et al. [69]	Scotland	1969	32.5		442,000 HB	
De Dombal FT et al. [70]	England	1968	25		n.a. PB	
Evans et al. [71]	England	1960	9	79.9	264,000 PB	
Wright JT. et al. [72]	England	n.a.	12		n.a. n.a.	
Scandinavia						
Lapidus, A. [73]	Sweden	2001	213		1,470,000 PB	
Lindgren, A.et al. [74]	Sweden	1990	94		331,500 PB	
Munkholm P.+Langholz E. et al. [75,76]	Denmark	1987	54	161.2	554,533 PB	
Tysk, C.+Lindberg, E et al. [77,78]	Sweden	1987	146	234	164,972 PB	
Haug, K., E. et al. [79]	Norway	1985		92	807,000 PB	
Berner, J. et al. [80]	Faroe Island	1983	31.8	157.3	44000 PB	
Bjornsson, S. et al. [81]	Iceland	1979	10.7	122.2		
Binder, V. et al. [82]	Denmark	1978	34	117		
Hellers G et al. [83]	Sweden	1974	54,2		500,000 PB	
Bergman, L. et al. [84]	Sweden	1973	50 50		1,490,800* PB	
Brahme, F. et al. [85]	Sweden	1973	75.2		412,000 PB	
Bjornsson, S. et al. [81]	Iceland	1969	13.2	67 6	251,431 PB	
Brahme, F. et al. [85]	Sweden	1968		62.6	n.a. PB	
Bonnevie, O. et al. [86]	Denmark			89	n.a. PB	
Norlen BJ, et al. [87]	Sweden	1967 1967	27	44.1	574,000 PB 412,000 PB	
North Europa						
North Europe Loeffler A. et al. [88]	Cormonu	1094	20.7			
R	Germany	1986	30.7	D / -	922,552 PB	
Daiss, W. et al. [27]	Germany	1984	54.6	24.8	1,515,000 PB	
Dirks, E.et al. [89]	Germany The Netherlands	1984	40	27,3	1,600,000 PB	
Shivananda, S. et al. [90,91]	The Netherlands	1983	48	58.4	439,815 PB	
Brandes, J. W. et al. [92]	Germany	1972	30.5	48.8	172,215 PB	
South Europe						
Trallori G. et al. [93]	Italy	1992	40	121	540,000 PB	
Alonso P. et al. [94]	Spain	1990	13	32	100,000 PB	
Hinojosa, J. et al. [95]	Spain	1989	21.4	28.8	55,866 HB	

RTICLE IN PRESS

Prevalence of Inflammatory Bowel Disease in the Canton of Vaud (Switzerland)

Table 3 (continued)							
References	Country	Year⁵	CD	UC	Population (inhab.)	° Study category	
South Europe							
Martinez-Salmeron J.F. et al. [96]	Spain	1988	9	21	>20,000	HB	
Mate-Jimenez J. et al. [28]	Spain	1988	19.8	43.4	334,000	PB	
East Europe							
Gheorghe, C. et al. [97]	Romania	2003	1.5	2.4	21,698,181	HB	
Lakatos L. et al. [98]	Hungary	2001	52.9	142.6	376,000	PB	
Príkazska M. et al. [99]	Slovakia	1994	6.8		n.a.	РВ	
Vucelic, B. et al. [100,101]	Croatia	1989	8.3	21.4	1,175,500	РВ	
Bitter J. et al. [102]	Czech republic	1979	12		n.a.	РВ	

*Calculated values r.

°Study categories.

HMO: based on health maintenance organisation (HMO) registries.

HB: based on hospital registries.

PB: population-based.

n.a.: not assessed.

There was also a higher prevalence in two other urban areas with populations of more than 50,000 inhabitants, whereas in agglomerations of less than 50,000 inhabitants, the crude prevalence rate was the same as in rural regions (complementary analysis not shown).

3.4. Extrapolation to Switzerland

As the population of the Canton of Vaud is comparable to the general Swiss population, according to age and sex distribution, numbers of patients were extrapolated for the whole country.³⁶ Based on our observed values, we estimate that about 12,000 persons suffer from IBD (6100 from CD and 5900 from UC) in Switzerland.

3.5. Socio-demographic factors associated with prevalence

A multivariable Poisson regression analysis was performed to determine the association between relevant socio-demographic factors available for the population of the Canton of Vaud and IBD prevalence. Results are shown in Table 2 and Fig. 3. Factors

associated with UC were being a male (Relative Risk (RR) 1.25; 95% confidence interval (CI), 1.05-1.49; p=0.013) and living in an urban zone (RR 1.63; 95% CI, 1.29-2.07; p<0.001), whereas being a female (RR 1.27; 95% CI, 1.07-1.51; p=0.007) and living in an urban zone (RR 1.49; 95% CI, 1.19-1.87; p<0.001) were associated with CD. The association with age was different for UC and CD. The RR for UC doubled for people between 30-39 years of age as compared to those ten years younger (p<0.001) and peaked in the 40-49 age group. The prevalence of CD was maximal in the 30-39 year old age group, then diminished gradually with age. From the age of 70 years, the prevalence was significantly lower than between 30 and 39 years of age.

3.6. Medical density, health consumption and diagnosis delay

A univariate analysis showed that the medical density was to some extent related to the number of IBD diagnoses. From two general practitioners per thousand inhabitants or one gastrointestinal specialist per district, the IBD prevalence did not further increase with denser medical coverage.

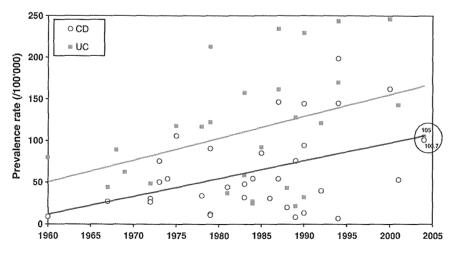


Figure 4 Time trends in CD and UC prevalences in selected population-based studies.

Please cite this article as: Juillerat P, et al, Prevalence of Inflammatory Bowel Disease in the Canton of Vaud (Switzerland): A populationbased cohort study, J Crohn's Colitis (2007), doi:10.1016/j.crohns.2007.10.006

7

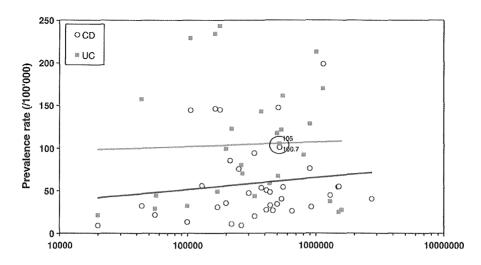


Figure 5 CD and UC prevalence according to population size (log scale) in selected population-based studies.

3.7. Literature review

Six hundred seventy articles were identified from 1966 till June 2007, then imported to a references database (Endnote®) for a manual selection. However, most epidemiological articles that were retained were issued from a manual search in the bibliography of selected articles. During this process, articles were excluded if they were only considering incidence or other epidemiological themes that differ from prevalence. Table 3 gives details on prevalence data, time period, type of study and population size of 57 epidemiological studies on IBD prevalence in Europe and North America. The prevalences found in these population-based or hospital-based studies ranged from 2 to 213 CD patients per 10⁵ inhabitants and from 2 to 246 UC patients per 10⁵ inhabitants. Most studies directly used heath maintenance organisation (HMO) registries, hospital registries or medical records to calculate the prevalence. The last study that analyzed retrospectively medical records was made in 1997.41 Other studies were based on the identification of incident IBD cases, with durations that were considered sufficient to extrapolate prevalence values. The most recent updated study of this category comes from the Olmsted County in 2006.¹⁷ Plotting data from populationbased studies similar to our study (USA, UK, Scandinavia, North and South Europe) over time, we observed between 1960 and 2005, an annual increase of IBD prevalence of 2.4% (95%CI, 2.1%-2.8%) and 3.6% (95%Cl, 3.1%-4.1%) for UC and CD, respectively (Fig. 4). This increase was statistically significant in both cases. Prevalence for Switzerland was in line with the international trend for CD, but was lower for UC. A representation of the prevalence values according to population size showed little influence of the size of the population studied on the prevalence rates, which were globally higher for UC than CD (Fig. 5).

4. Discussion

This first population-based study undertaken in Switzerland enables the identification of more than one thousand IBD patients at the end of 2004 in the Canton of Vaud, with an equal distribution between UC and CD cases. The prevalence rates were for UC 105.0 and for CD 100.7 patients per 10⁵ inhabitants. If our results are extrapolated to the whole country, more than twelve thousand people suffer from IBD in Switzerland.

There were several strengths in our study. Firstly, the population size (half a million inhabitants), its stability and a good and uniform access to health care. Indeed, we observed that patients had the same likelihood to be diagnosed with IBD in each district of our study area. Secondly, geographic location of Switzerland in the middle of Europe makes our country "representative" for epidemiological studies without being affected by a North–South or West–East gradient.

The main limitation of this study was the confinement to adult individuals (over 20 years old) followed by gastroenterologists. Notwithstanding, our independent sources of data (gastroenterologists, pathologists, hospitals) presented a sufficient overlap to be confident that our study comprehensively covered the population under scrutiny. This is supported by a recent study that showed the central role of gastroenterologists in the management of IBD patients in Switzerland.⁴²

The age-adjusted prevalence of IBD in our study was comparable to the rates reported in Europe and North America over the last twenty years. Our values, when compared with prevalences in other population-based studies were lower than the most recent values found in North America, in United Kingdom and in Scandinavia, but two to fivefold larger than rates from South and East Europe (Table 3). They were also doubled in comparison with data from population-based studies made between the end of the eighties and the beginning of the nineties in the closest geographical countries (Italy, Germany and the Netherlands). This might suggest a persistent annual increase of prevalence of both diseases, which seems to be more important for CD than for UC over the last 45 years. However it is not possible to know if the prevalence increase remains actually at the same level as calculated here in the previous decades, but further analysis did not identify any plateau phase as described for the incidence in some countries.18-20,43

We observed a higher prevalence of CD than UC, as was also reported in two neighboring countries, Germany²⁷ and, indirectly, France ("Franco–Belge exception").^{44–48} We found that the prevalence of CD, but not of UC, was substantially higher among females (p<0.001), in keeping with

Prevalence of Inflammatory Bowel Disease in the Canton of Vaud (Switzerland)

previous studies.^{18,49–51} We observed a slight male predominance of UC over age 50 (Fig. 2) that confirmed longstanding observations from the Mayo clinic (Olmsted County, Minnesota USA).¹⁵ Our cohort has a remarkably low proportion of CD patients over 60 years old. We believe that it could be in part due to an increased mortality in CD patients, in particular with an age above 40 years at diagnosis, as described in a recent population-based cohort.⁵²

In our cohort, living in an urban area was an important and independent socio-demographic factor associated with IBD. Many previous studies described an urban-rural gradient.^{7,15,27,28} An analysis of smoking habit in IBD patients showed no difference between rural and urban areas (own data, not published). There was also no significant difference with the general population, but data are lacking to clarify if tobacco consumption is an environmental factor associated with the population density. Other environmental factors need to be further studied to determine their contribution to the variation in prevalences which is only partly explains by the above mentioned factors.

In conclusion, our study estimates that 0.2% of the Swiss adult population suffers from IBD. On the basis of these values and the perception of an increase of both UC and CD prevalences supported by our detailed analysis of published data, we emphasize the importance to start up prospective cohorts to evaluate direct and indirect costs of IBD for the society.

Acknowledgement

We thank all the gastroenterologists who participated in this study: Bretholz A, Delarive J, Dorta G, Frei A, Gallot-Lavallée S, Gonvers JJ, Gross M, Guyot J, Hess J, Nicolet T, Schacher G, Schnegg JF, Séchaud R, Stadler P, Thorens J, Viani F, Voirol M, Vouillamoz D, Wiesel P. This study was supported by the Swiss National Fund for Scientific Research (Grant no. 3347CO-108792/1).

References

- 1. Hanauer SB. Inflammatory bowel disease. *N Engl J Med* 1996;334: 841–8.
- Podolsky DK. Inflammatory bowel disease. N Engl J Med 2002;347: 417–29.
- Cosnes J, Beaugerie L, Carbonnel F, et al. Smoking cessation and the course of Crohn's disease: an intervention study. *Gastroenterology* 2001;120:1093–9.
- Evans JM. Non-steroidal anti-inflammatory drugs are associated with emergency admission to hospital for colitis due to inflammatory bowel disease. *Gastroenterology* 1997;40:619–22.
- Garcia Rodriguez LA, Gonzalez-Perez A, Johansson S, et al. Risk factors for inflammatory bowel disease in the general population. *Aliment Pharmacol Ther* 2005;22:309–15.
- Alic M. Socioeconomics of Crohn's disease: a review of epidemiology and an etiological hypothesis. *Am J Gastroenterol* 2000;95: 324–6.
- Blanchard JF, Bernstein CN, Wajda A, et al. Small-area variations and sociodemographic correlates for the incidence of Crohn's disease and ulcerative colitis. Am J Epidemiol 2001;154: 328–35.
- Andersson RE, Olaison G, Tysk C, et al. Appendectomy and protection against ulcerative colitis. N Engl J Med 2001;344: 808–14.

- Tysk C, Lindberg E, Jarnerot G, et al. Ulcerative-colitis and Crohns-disease in an unselected population of monozygotic and dizygotic twins – a study of heritability and the influence of smoking. *Gut* 1988;29:990–6.
- 10. Roth M, Petersen G, McElree C, et al. Geographic origins of Jewish patients with inflammatory bowel disease. *Gastroenterology* 1989;97:900–4.
- Orholm M, Munkholm P, Langholz E, et al. Familial occurrence of inflammatory bowel-disease. N Engl J Med 1991;324:84–8.
- Ogura Y, Bonen DK, Inohara N, et al. A frameshift mutation in NOD2 associated with susceptibility to Crohn's disease. *Nature* 2001;411:603–6.
- Hugot JP, Chamaillard M, Zouali H, et al. Association of NOD2 leucine-rich repeat variants with susceptibility to Crohn's disease. *Nature* 2001;411:599–603.
- Loftus E, Silverstein M, Sandborn W, et al. Crohn's disease in Olmsted County, Minnesota, 1940–1993: incidence, prevalence, and survival. *Gastroenterology* 1998;114:1161–8.
- Loftus Jr EV, Silverstein MD, Sandborn WJ, et al. Ulcerative colitis in Olmsted County, Minnesota, 1940–1993: incidence, prevalence, and survival. *Gut* 2000;46:336–43.
- 16. Loftus Jr EV, Sandborn WJ. Epidemiology of inflammatory bowel disease. *Gastroenterol Clin North Am* 2002;31:1-20.
- Loftus CG, Loftus Jr EV, Harmsen WS, et al. Update on the incidence and prevalence of Crohn's disease and ulcerative colitis in Olmsted County, Minnesota, 1940–2000. *Inflamm Bowel Dis* 2007;13:254–61.
- Russel MG, Stockbrugger RW. Epidemiology of inflammatory bowel disease: an update. Scand J Gastroenterol 1996;31: 417–27.
- Fonager K, Sorensen H, Olsen J. Change in incidence of Crohn's disease and ulcerative colitis in Denmark. A study based on the National Registry of Patients, 1981–1992. Int J Epidemiol 1997;26: 1003–8.
- Binder V. Epidemiology of IBD during the twentieth century: an integrated view. Best Pract Res Clin Anaesthesiol 2004;18: 463–79.
- Yang SK, Loftus Jr EV, Sandborn WJ. Epidemiology of inflammatory bowel disease in Asia. *Inflamm Bowel Dis* 2001;7: 260–70.
- Leong RW, Lau JY, Sung JJ. The epidemiology and phenotype of Crohn's disease in the Chinese population. *Inflamm Bowel Dis* 2004;10:646–51.
- Linares de la Cal JA, Canton C, Pajares JM, et al. Inflammatory bowel disease in Argentina and Panama (1987–1993). Eur J Gastroenterol Hepatol 1997;9:1129.
- Souza MH, Troncon LE, Rodrigues CM, et al. Trends in the occurrence (1980–1999) and clinical features of Crohn's disease and ulcerative colitis in a university hospital in southeastern Brazil. Arg Gastroenterol 2002;39:98–105.
- Appleyard CB, Hernandez G, Rios-Bedoya CF. Basic epidemiology of inflammatory bowel disease in Puerto Rico. *Inflamm Bowel Dis* 2004;10:106–11.
- Hanauer SB. Inflammatory bowel disease: epidemiology, pathogenesis, and therapeutic opportunities. *Inflamm Bowel Dis* 2006;12: S3–9.
- Daiss W, Scheurlen M, Malchow H. Epidemiology of inflammatory bowel-disease in the county of Tubingen (West-Germany). Scand J Gastroenterol 1989;24:39–43.
- Mate-jimenez J, Munoz S, Vicent D, et al. Incidence and prevalence of ulcerative-colitis and Crohns-disease in urban and rural-areas of Spain from 1981 to 1988. *J Clin Gastroenterol* 1994;18:27–31.
- Shivananda S, Lennard-Jones J, Logan R, et al. Incidence of inflammatory bowel disease across Europe: is there a difference between north and south? Results of the European Collaborative Study on Inflammatory Bowel Disease (EC-IBD). *Gut* 1996;39: 690–7.

ARTICLE IN PRESS

- Loftus EV. Clinical epidemiology of inflammatory bowel disease: incidence, prevalence, and environmental influences. *Gastroenterology* 2004;126:1504–17.
- Moum B, Ekbom A. Epidemiology of inflammatory bowel disease methodological considerations. *Dig Liver Dis* 2002;34:364–9.
- Fahrlander H, Baerlocher C. Clinical features and epidemiological data on Crohn's disease in the Basle area. Scand J Gastroenterol 1971;6:657–62.
- Fahrlander H, Shalev E. Die Enterocolitis regionalis Crohn. Eine Verlaufs- und Vergleichsstudie anhand von 182 Patienten. Dtsch Med Wochenschr 1974;99:2207–14.
- 34. Branger K, Gazareth P, Modetta C, et al. Revenus et bien être, niveau de vie et avantage sociaux en Suisse. Neuchâtel: Office fédérale de la statistique; 2002.
- 35. Examens de l'OCDE des systèmes de santé. Suisse; 2006. www. oecd.org.
- Annuaire statistique de la Suisse 2005. Zürich: Office fédéral de la Statistique; 2005.
- Annuaire statistique du Canton de Vaud. Service cantonal de recherche et d'information statistiques (SCRIS); 2005. www. scris.vd.ch.
- Da Cunha A, Both J. Recensement fédéral de la population 2000: Métropolisation, villes et agglomérations Structures et dynamiques socio-démographiques des espaces urbains; 2004.
- Lennard-Jones JE. Regional enteritis (Crohn's disease): definition and diagnosis. Skandia International Symposia. Regional Enteritis. Nordiska Bolchandelns Forlag; 1970. p. 108–9.
- 40. Lennard-Jones JE. Classification of inflammatory bowel-disease. Scand J Gastroenterol 1989;24:2-6.
- Rubin GP, Hungin AP, Kelly PJ, et al. Inflammatory bowel disease: epidemiology and management in an English general practice population. *Aliment Pharmacol Ther* 2000;14:1553–9.
- Beltinger J, Froehlich F, Mitglieder von IC. Patients with inflammatory bowel disease in specialist gastroenterology practice: a prospective survey. Schweiz Rundsch Med Prax 2005;94:459–65.
- 43. Farrokhyar F, Swarbrick ET, Irvine EJ. A critical review of epidemiological studies in inflammatory bowel disease. *Scand J Gastroenterol* 2001;**36**:2–15.
- Gower-Rousseau C, Salomez JL, Dupas JL, et al. Incidence of inflammatory bowel-disease in Northern France (1988–1990). *Gut* 1994;35:1433–8.
- Latour P, Belaiche J, Louis E, et al. Incidence of inflammatory bowel disease in the province of Liege (Belgium). La Societe de Gastroenterologie Liegeoise. Acta Gastroenterol Belg 1996;59: 3–6.
- Pagenault M, Tron I, Alexandre JL, et al. Incidence of inflammatory bowel diseases in Bretagne (1994–1995). ABERMAD. Association Bertonne d'Etude et de Recherche des Maladies de l'Appareil Digesif. *Gastroenterol Clin Biol* 1997;21:483–90.
- 47. Gower-Rousseau C, Grandbastien B, Colombel JF, et al. Incidences des maladies inflammatoires chroniques de l'intestin, en France: le tableau s'enrichit. *Gastroenterol Clin Biol* 1997;21:481–2.
- Molinie F, Gower-Rousseau C, Yzet T, et al. Opposite evolution in incidence of Crohn's disease and ulcerative colitis in Northern France (1988–1999). *Gut* 2004;53:843–8.
- 49. Calkins BM, Mendeloff AI. Epidemiology of inflammatory bowel disease. *Epidemiol Rev* 1986;8:60–91.
- Bernstein C, Blanchard J, Rawsthorne P, et al. Epidemiology of Crohn's disease and ulcerative colitis in a central Canadian province: a population-based study. *Am J Epidemiol* 1999;149: 916–24.
- 51. Loftus Jr EV, Schoenfeld P, Sandborn WJ. The epidemiology and natural history of Crohn's disease in population-based patient cohorts from North America: a systematic review. *Aliment Pharmacol Ther* 2002;**16:**51–60.
- Wolters FL, Russel MG, Sijbrandij J, et al. Crohn's disease: increased mortality 10 years after diagnosis in a Europe-wide population based cohort. *Gut* 2006;55:510–8.

- 53. Herrinton LJ, Liu L, Lafata JE, et al. Estimation of the period prevalence of inflammatory bowel disease among nine health plans using computerized diagnoses and outpatient pharmacy dispensings. *Inflamm Bowel Dis* 2007;13:451–61.
- 54. Kurata JH, Kantorfish S, Frankl H, et al. Crohns-disease among ethnic-groups in a large health maintenance organization. *Gastroenterology* 1992;102:1940–8.
- 55. Pinchbeck BR, Kirdeikis J, Thomson ABR. Inflammatory boweldisease in Northern Alberta – an epidemiologic-study. J Clin Gastroenterol 1988;10:505–15.
- Gollop JH, Phillips SF, Melton LJ, et al. Epidemiologic aspects of Crohns-disease – a population based study in Olmsted County, Minnesota, 1943–1982. *Gut* 1988;29:49–56.
- 57. Stonnington CM, Phillips SF, Melton LJ, et al. Chronic ulcerative-colitis incidence and prevalence in a community. *Gut* 1987;28:402–9.
- Sedlack RE, Whisnant J, Elveback LR, et al. Incidence of Crohn's disease in Olmsted County, Minnesota, 1935–1975. Am J Epidemiol 1980;112:759–63.
- Monk M, Mendeloff AI, Siegel CI, et al. An epidemiological study of ulcerative colitis and regional enteritis among adults in Baltimore. I. Hospital incidence and prevalence, 1960 to 1963. *Gastroenterology* 1968;54:822–4 [Suppl].
- 60. Lee FI, Costello FT. Crohns-disease in Blackpool incidence and prevalence 1968–80. *Gut* 1985;26:274–8.
- 61. Probert CSJ, Jayanthi V, Hughes AO, et al. Prevalence and family risk of ulcerative-colitis and Crohns-disease an epidemiologic-study among Europeans and South Asians in Leicestershire. *Gut* 1993;34:1547–51.
- Kyle J. Crohns-disease in the Northeastern and Northern Isles of Scotland – an epidemiologic review. *Gastroenterology* 1992;103:392–9.
- 63. Fellows IW, Freeman JG, Holmes GK. Crohn's disease in the city of Derby, 1951–85. *Gut* 1990;31:1262–5.
- 64. Jones HW, Grogono J, Hoare AM. An audit of ulcerative-colitis in a District General-Hospital. *Gut* 1985;**26**:1123–1123.
- 65. Mayberry JF, Dew MJ, Morris JS, et al. An audit of Crohn's disease in a defined population. *J R Coll Physicians Lond* 1983;17: 196–8.
- Devlin HB, Datta D, Dellipiani AW. The incidence and prevalence of inflammatory bowel disease in North Tees Health District. *World J Surg* 1980;4:183–93.
- 67. Mayberry JF, Rhodes J, Newcombe RG. Crohn's disease in Wales, 1967–1976; an epidemiological survey based on hospital admissions. *Postgrad Med J* 1980;**56**:336–41.
- 68. Miller DS, Keighley AC, Langman MJ. Changing patterns in epidemiology of Crohn's disease. *Lancet* 1974;2:691–3.
- 69. Kyle J. An epidemiological study of Crohn's disease in Northeast Scotland. *Gastroenterology* 1971;61:826–33.
- 70. De Dombal FT. Epidemiology and natural history of Crohn's disease. *Proc R Soc Med* 1971;64:161.
- Evans JG, Acheson ED. An epidemiological study of ulcerative colitis and regional enteritis in Oxford Area. Gut 1965;6:311–24.
- 72. Wright J. The prevalence of Crohn's disease in an East London borough. Fourth World Congress of gastroenterology Advance Abstracts; 1970. p. A 389.
- Lapidus A. Crohn's disease in Stockholm County during 1990– 2001: an epidemiological update. World J Gastroenterol 2006;12:75–81.
- 74. Lindgren A, Wallerstedt S, Olsson R. Prevalence of Crohn's disease and simultaneous occurrence of extraintestinal complications and cancer. An epidemiologic study in adults. Scand J Gastroenterol 1996;31:74–8.
- Langholz E, Munkholm P, Nielsen OH, et al. Incidence and prevalence of ulcerative-colitis in Copenhagen County from 1962 to 1987. Scand J Gastroenterol 1991;26:1247–56.
- 76. Munkholm P, Langholz E, Nielsen OH, et al. Incidence and prevalence of Crohns-disease in the County of Copenhagen,

Prevalence of Inflammatory Bowel Disease in the Canton of Vaud (Switzerland)

1962-87 - a sixfold increase in incidence. Scand J Gastroenterol 1992:27:609-14.

- 77. Tysk C, Jarnerot G. Ulcerative proctocolitis in Orebro, Sweden. A retrospective epidemiologic study, 1963-1987. Scand J Gastroenterol 1992;27:945-50.
- 78. Lindberg E, Jornerot G. The incidence of Crohn's disease is not decreasing in Sweden. Scand J Gastroenterol 1991;26:495–500.
- 79. Haug K, Schrumpf E, Barstad S, et al. Epidemiology of ulcerative-colitis in Western Norway. Scand J Gastroenterol 1988:23:517-22.
- 80. Berner J, Kiaer T, Ulcerative colitis and Crohn's disease on the Faroe Islands 1964–83. A retrospective epidemiological survey. Scand J Gastroenterol 1986;21:188-92.
- 81. Bjornsson S, Thorgeirsson T. Colitis ulcerosa i Island epidemiologisk undersokning 1950-1979. Nord Med 1983;98:298-301.
- 82. Binder V, Both H, Hansen PK, et al. Incidence and prevalence of ulcerative-colitis and Crohns-disease in the county of Copenhagen, 1962 to 1978. Gastroenterology 1982;83:563-8.
- 83. Hellers G. Crohn's disease in Stockholm county 1955-1974. A study of epidemiology, results of surgical treatment and longterm prognosis. Acta Chir Scand Suppl 1979;490:1-84.
- 84. Bergman L, Krause U. The incidence of Crohn's disease in central Sweden. Scand J Gastroenterol 1975;10:725-9.
- 85. Brahme F, Lindstrom C, Wenckert A. Crohns-Disease in a defined population - epidemiological study of incidence, prevalence, mortality, and secular trends in city of Malmo, Sweden. Gastroenterology 1975;69:342-51.
- 86. Bonnevie O, Riis P, Anthonisen P. An epidemiological study of ulcerative colitis in Copenhagen County. Scand J Gastroenterol 1968:3:432-8.
- 87. Norlen BJ, Krause U, Bergman L. An epidemiological study of Crohn's disease. Scand J Gastroenterol 1970;5:385-90.
- 88. Löffler A, Glados M. Data on the epidemiology of Crohn disease in the city of Cologne. Med Klin 1993;88:516-9.
- 89. Dirks E, Forster S, Thom M, et al. Prospektive Untersuchung von Inzidenz und Prävalenz der Colitis ulcerosa in einer Grossstadtbevölkerung in Deutschland (Westliches Ruhrgebiet). Z Gastroenterol 1994;32:332-7.
- 90. Shivananda S, Pena AS, Nap M, et al. Epidemiology of Crohnsdisease in Regio Leiden, the Netherlands - a population study from 1979 to 1983. Gastroenterology 1987;93:966-74.

- 91, Shivananda S, Pena AS, Mayberry JF, et al. Epidemiology of proctocolitis in the region of Leiden, The Netherlands. A population study from 1979 to 1983. Scand J Gastroenterol 1987;22:993-1002.
- 92. Brandes JW, Lorenzmeyer H. Epidemiological aspects of enterocolitis regionalis Crohn and colitis ulcerosa in Marburg Lahn (Frg) from 1962 to 1975. Z Gastroenterol 1983;21:69-78.
- 93. Trallori G, Palli D, Saieva C, et al. A population-based study of inflammatory bowel disease in Florence over 15 years (1978-92). Scand J Gastroenterol 1996;31:892-9.
- 94. Alonso P, Ulla M, Soriano M, et al. Inflammatory bowel-disease in Soria Province - retrospective clinical and epidemiologicstudy 1981–1990. Rev Esp Enferm Dig 1992;82:87–91.
- 95. Hinojosa J, Primo J, Lledo S, et al. Incidence of inflammatory bowel-disease in Sagunto. Rev Esp Enferm Dig 1990;78:283-7.
- 96. Martinez salmeron JF, Rodrigo M, Deteresa J, et al. Epidemiology of inflammatory bowel-disease in the Province of Granada, Spain - a retrospective study from 1979 to 1988. Gut 1993;34: 1207-9.
- 97. Gheorghe C, Pascu O, Gheorghe L, et al. Epidemiology of inflammatory bowel disease in adults who refer to gastroenterology care in Romania: a multicentre study. Eur J Gastroenterol Hepatol 2004;16:1153-9.
- 98. Lakatos L, Mester G, Erdelyi Z, et al. Striking elevation in incidence and prevalence of inflammatory bowel disease in a province of western Hungary between 1977-2001. World J Gastroenterol 2004;10:404-9.
- 99. Prikazska M, Letkovicova M, Matejickova V. Crohns disease in Slovakia: Prevalence, socioeconomic and psychological analysis. Eur J Epidemiol 1998;14:49-53.
- 100. Vucelic B, Korac B, Sentic M, et al. Epidemiology of Crohns-Disease in Zagreb, Yugoslavia - a 10-Year Prospective-Study. Int J Epidemiol 1991;20:216-20.
- 101. Vucelic B, Korac B, Sentic M, et al. Ulcerative-colitis in Zagreb, Yugoslavia - incidence and prevalence 1980-1989. Int J Epidemiol 1991;20:1043-7.
- 102. Bitter J, Zuvacova J. Crohn's disease in the Northern Bohemian Region. Cesk Gastroenterol Vyz 1981;35:137-44.

11